SDAV-HT-BA



SDAV HIGH TORQUE BENCHTOP AUTOMATION SYSTEM

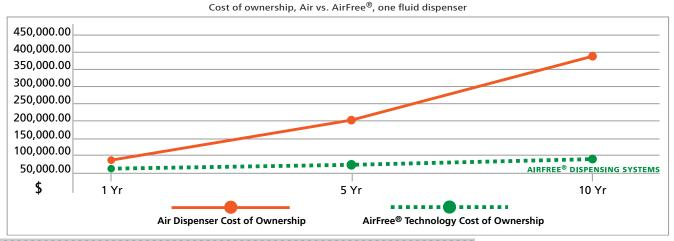


# AirFree® Technology & Automation

AirFree® technology acts as an additional axis when mounted on a benchtop automation system. The precise control engineered into the X, Y and Z axis is now applied to the fluid delivery axis. All axes are motor driven lead screws with known speeds and can be coordinated providing the highest precision and repeatability available on a benchtop robot.

# **Total Cost of Ownership**

## AirFree® Technology Adds Profits When Replacing Air Driven Systems



FISHVAN®
Dispensing Innovation®

# SmartDispenser® sday high torque benchtop automation system

## **SDAV-HT-BA Small Dot Any Viscosity**

BARREL SIZE	3CC	5CC	10CC
MIN.VOL. (CC)	.00022	.00038	.00063
MAX. VOL. (CC)	3.0	5.0	10.0
MIN. RATE (CC/SEC)	.005	.009	.016
MAX. RATE (CC/SEC)	.130	.227	.376
MAX. BACKOFF (STEPS)	500	500	500
MAX. DELAY (SEC)	9.99	9.99	9.99



The SmartDispenser® SDAV-HT-BA (3-10cc) comes with 3-10cc Dispense Gun and 3, 5, 10cc Retaining Rings.

BARREL SIZE	30CC
MIN.VOL. (CC)	.00123
MAX. VOL. (CC)	30.0
MIN. RATE (CC/SEC)	.031
MAX. RATE (CC/SEC)	.741
MAX. BACKOFF (STEPS)	500
MAX. DELAY (SEC)	9.99



The SmartDispenser® SDAV-HT-BA (30cc) comes with 30cc Dispense Gun and 30cc Retaining Rings.

## **Genius® Dispensing Components deliver** advanced dispensing performance

Fishman's dispensing system components are designed specifically for industrial use, achieving optimized performance from AirFree® dispensing systems.

### **Barrel Reservoirs** (available in 4 sizes)

- Thickwall design eliminates flexing
- Precision molded zero degree taper assures smooth flow
- Disposable design eliminates need for cleaning PosiLok™ Pistons
- Enclosed chambers protect workforce from contacting assembly fluid.

### PosiLok™ Pistons

- AirFree® design featuring patented positive lock piston attachment for positive displacement dispensing
- Precision molded for smooth flow and uniform advance
- Engineered to allow trapped air to escape while sealing in vapors and fluid Dispensing tips (available in 3 styles)

### **Dispensing Tips** (available in 5 styles)

- Ergonomic Surlock™ design locks securely to the barrel with a simple twist
- Multiple sizes and lengths available to satisfy any dispensing application





### SDAV-HT-BA SMARTDISPENSER® **APPLICATIONS**

Thick pastes	*
Thin watery fluids	*
Thin cyanoacrylates	X
Solder paste	*
Pre-mixed and frozen	*
Microdots	X
Bonding and gluing	*
Potting and filling	•
Beading and stripping	*

★ Recommended • Satisfactory X Do not use

### SMARTDISPENSER® SDAV-HT-BA 3-30CC **DISPENSE STARTER KIT CONTENTS**

- Foot Pedal
- Keyboard
- Mouse
- Earphone
- Video Camera
- Cisco Wireless Connectivity Device
- Needle Kit
- Manuals
- Power Supply Connection
- Universal Power Supply



















# SmartDispenser® sday high torque benchtop automation system



### SPECIFICATIONS

Indoor use Usage: Altitude: Up to 2000m  $0^{\circ}$  to  $40^{\circ}$  C Temperature:

Maximum Relative: 80% for temperatures

up to 31° C decreasing

linearly to

Humidity: 50% relative humidity

at 40° C

Mains Supply

Voltage Fluctuations: Not to exceed ±10%

Installation

Overvoltage: Category II Degree 2, Class 1 Pollution: 100-240 VAC Input Voltage: 47-63Hz

Max Inrush Current: 3.2A-1.8A

5.0VDC Output Voltage: Output Power: 4.6W Fuse Rating: 1.0A/250 VAC

Initiate Circuit: Dry contact

Drive Motor: SDAV-HT-BA 1.8 Degree

200 Steps/Rev

Axial Movement: SDAV-HT-BA .024 Axial Pitch

.00012"/Step

Control Circuitry: CMOS microprocessor

Interface: Touch Screen or Keyboard/Mouse

Minimum Dispense

Volume: 0.00022ml

**CONTROL UNIT** 

Size: 5.6 x 9.9 x 6.3in

(14.23 x 25.15 x 16cm)

Weight: 4.7lbs (2.13 kg)

GUN

Length: 7in (17.8cm) Weight: 10.6oz (301 gr) Cable Length: 3 feet (91.5cm)

# What makes the SmartDispenser® so smart?

The combination of 3 powerful platforms.

### **AIR-FREE MANUFACTURING**

- One program worldwide
- Closed-loop feedback
- 6-10X more repeatable than pneumatics
- · Volume base numeric dispensing
- Positive displacement via stepper motor
- Firmware proven for over a decade
- · Eliminates expensive air compressor
- Designed to integrate into automation systems using PLCs

### WINDOWS 7 NETWORKING

- SD Device to MES System Networking
- · Remote programming and lock out
- Real time production data
- Live video feed
- · Auto e-mail of unauthorized program changes
- On screen work instruction (audio option)
- Connectivity between SmartDispensers® Desktop, Laptop and Smartphone.
- Video/Audio training and tutorials

### **SMARTPHONE FUNCTIONALITY**

- Touch screen
- · Finger gesturing controls
- MES Networking Apps
- Custom Manufacturing Apps



### JANOME FEATURES

# High Precision

### **High Rigid Structure**

A solid aluminum alloy is employed on the base and an aluminum alloy extention with a high rigid section is employed on the column

### **Labyrinth Mechanism**

A social labyrinth mecharism underneath the work table keeps foreign oblects (e.g. screws, liquid or dust) out.



### **Smooth Movement**

Smooth movement is attained with the micro-step controle system

### **Flexible Interface**

- RS-232C port for PC connection
- RS-422 port for teaching pendant
- I/O (Output 16, Input 16)

# **User Friendly**

### **Clear Wide Screen**

Wide and easy viewable teaching pendant screen Language: English/German/Japanese etc..

Measurement: mm/inch

### Simple Teaching

Using the JN C-Points software users can teach dates easily. It also has commands to operate particular jobs. Users can also create their own original software.

### Simple Teaching


Using the JN C-Points software users can teach dates easily. It also has commands to operate particular jobs. Users can also create their own original software.

### **Enhanced Memory Capacity**

Up to 255 programs (2.5 times that of the exitisting model) and 30,000 points (increased 5-fold) can be stored as teaching data.

### **Simple Sequencer**

The robot has a built-in simple sequencer which functions independently (it is not necessary to add more hardware in the case of siumple PLC connection).







### JANOME SPECIFICATIONS

(CL) Indicates Clean Room Compatible

	Model <sup>*1</sup>	JR2203N (CL)	JR2303N	JR2403N	JR2503N	JR2603N
Operating Range	X · Y Axes (mm)	200×200	300×320	400×400	510×510	510×620
	Z Axis (mm)	50	100 150			
Maximum Portable	Workpiece(kg)	7	11			
Load	Tool(kg)	3.5	6			
Maximum Speed*2	X · Y Axes (mm/sec)	700	800			
<ptp movement=""></ptp>	Z Axis (mm/sec)	250	320			
Maximum Speed*2 <cp movement=""></cp>	X · Y · Z Axes Combined Speed(mm/sec)	500	800			
Repeatability*3	X Axis · Y Axis (mm)	±0.006	±0.007		±0.008	±0.008 (X Axis ) ±0.01 (Y Axis )
	Z Axis (mm)	±0.006	±0.007		±0.008	±0.008
External Dimensions	WxDxH(mm) (excluding cables and protrusions)	320×387×540	560×529×649.5	584×629×799	676×731×799	788×731×799
Main Unit Weight(kg)		18	35	42	46	48

	Model*1	JR2204N(CL)	JR2304N	JR2404N	JR2504N	JR2604N	
Operating Range	X · Y Axes (mm)	200×200	300×320	400×400	510×510	510×620	
	Z Axis (mm)	50	100 150				
	R Axis (°)		±360				
Maximum Portable Load	Workpiece(kg)	7	11				
	Tool(kg)	3.5	6				
Maximum Speed*2 <ptp movement=""></ptp>	X · Y Axes (mm/sec)	700	800				
	Z Axis (mm/sec)	250	320				
	R Axis (°/sec)	600	800				
Maximum Speed*2 <cp movement=""></cp>	X · Y · Z Axes Combined Speed(mm/sec)	500 800					
Repeatability*3	X Axis · Y Axis (mm)	±0.01					
	Z Axis (mm)	±0.01					
	R Axis (°)	±0.008					
External Dimensions	WxDxH(mm) (excluding cables and protrusions)	320×387×655	560×529×840	584×629×890	676×731×890	788×731×890	
Main Unit Weight(kg)		18	35	42	46	48	

<sup>&</sup>lt;sup>1</sup>2-axes models are also available. (Please contact us for further information.)

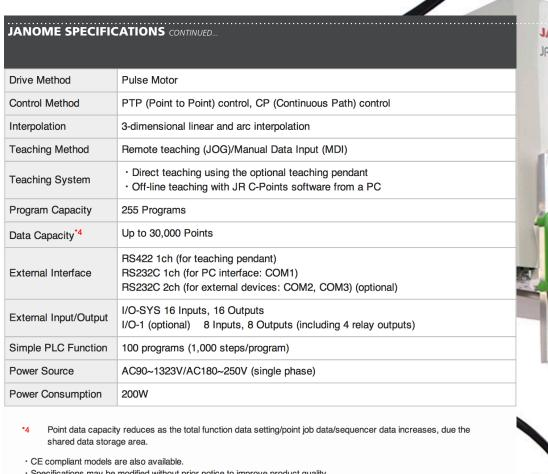




<sup>&</sup>lt;sup>'2</sup>Maximum speed cannot be achieved when the robot is bearing its maximum portable load.

<sup>&</sup>lt;sup>'3</sup>Repeatability does not guarantee absolute precision.





· Specifications may be modified without prior notice to improve product quality.



