

MDAV HIGH TORQUE CA BENCHTOP AUTOMATION SYSTEM



AirFree® Technology & Cyanoacrylate

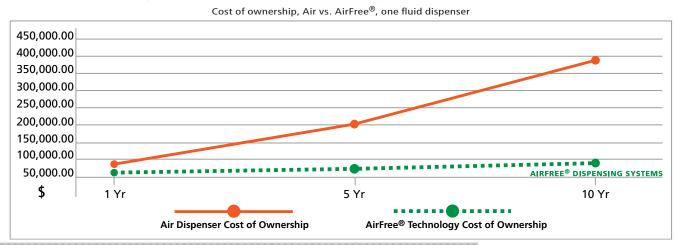
Traditional air pressure systems inject moisture filled air into the syringe reservoir activating the cyanoacrylate (CA) cure cycle. AirFree® technology eliminates moisture filled air from the dispensing process protecting the CA formulation. As a secondary safeguard Genius® CA components are made from proprietary plastics that inhibit CA bonding between components.

AirFree® Technology & Automation

AirFree® technology acts as an additional axis when mounted on a benchtop automation system. The precise control engineered into the X, Y and Z axis is now applied to the fluid delivery axis. All axes are motor driven lead screws with known speeds and can be coordinated providing the highest precision and repeatability available on a benchtop robot.

Total Cost of Ownership

AirFree® Technology Adds Profits When Replacing Air Driven Systems





SmartDispenser® mday high torque ca benchtop automation system

MDAV-HT-CA-BA Medium Dot Any Viscosity

BARREL SIZE	3CC	5CC	10CC
MIN.VOL. (CC)	.00043	.00076	.00125
MAX. VOL. (CC)	3.0	5.0	10.0
MIN. RATE (CC/SEC)	.011	.019	.031
MAX. RATE (CC/SEC)	.259	.454	.750
MAX. BACKOFF (STEPS)	500	500	500
MAX. DELAY (SEC)	9.99	9.99	9.99



The SmartDispenser® MDAV-HT-CA-BA (3-10cc) comes with 3-10cc Dispense Gun and 3, 5, 10cc Retaining Rings.

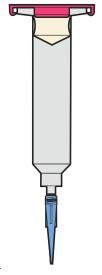
BARREL SIZE	30CC
MIN.VOL. (CC)	.00247
MAX. VOL. (CC)	30.0
MIN. RATE (CC/SEC)	.062
MAX. RATE (CC/SEC)	1.481
MAX. BACKOFF (STEPS)	500
MAX. DELAY (SEC)	9.99



The SmartDispenser® MDAV-HT-CA-BA (30cc) comes with 30cc Dispense Gun and 30cc Retaining Rings.

Genius® Cyanoacrylate Dispensing Components

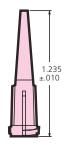
Genius® CA dispensing components are designed from a proprietary plastic that prevents the CA from bonding the syringe piston to the syringe barrel and the syringe tip cap to the syringe luer.

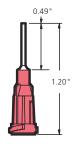


Genius® CA FreeFlow™ Tips and **Teflon® Tips**

Genius® FreeFlow™ CA Tips and Teflon®* Tips both prevent CA from clogging the tip during the fluid dispensing process.

*Teflon is a registered trademark of the Dupont Corporation.







SMARTDISPENSER® MDAV-HT-CA-BA 3–30CC DISPENSE STARTER KIT CONTENTS

- Foot Pedal
- Keyboard
- Mouse
- Earphone
- Video Camera
- Cisco Wireless Connectivity Device
- Needle Kit
- Manuals
- Power Supply Connection
- Universal Power Supply



















SmartDispenser® MDAV HIGH TORQUE CA BENCHTOP AUTOMATION SYSTEM



SPECIFICATIONS

Usage: Indoor use Up to 2000m Altitude: 0° to 40° C Temperature:

Maximum Relative: 80% for temperatures

up to 31° C decreasing

linearly to

Humidity: 50% relative humidity

at 40° C

Mains Supply

Voltage Fluctuations: Not to exceed ±10%

Installation

Overvoltage: Category II Pollution: Degree 2, Class 1 100-240 VAC Input Voltage: 47-63Hz

Max Inrush Current: 3.2A-1.8A 5.0VDC **Output Voltage:** 4.6W Output Power:

Fuse Rating: 1.0A/250 VAC Initiate Circuit: Dry contact

Drive Motor: MDAV-HT-CA-BA 1.8 Degree

200 Steps/Rev

Axial Movement: MDAV-HT-CA-BA .048 Axial Pitch

.00024"/Step

Control Circuitry: CMOS microprocessor

Interface: Touch Screen or Keyboard/Mouse

Minimum Dispense

0.00043ml Volume:

CONTROL UNIT

Size: 5.6 x 9.9 x 6.3in

(14.23 x 25.15 x 16cm)

Weight: 4.7lbs (2.13 kg)

GUN

Length: 7in (17.8cm) Weight: 10.6oz (301 gr) Cable Length: 3 feet (91.5cm)

What makes the SmartDispenser® so smart?

The combination of 3 powerful platforms.

AIR-FREE MANUFACTURING

- One program worldwide
- Closed-loop feedback
- 6-10X more repeatable than pneumatics
- · Volume base numeric dispensing
- Positive displacement via stepper motor
- Firmware proven for over a decade
- · Eliminates expensive air compressor
- Designed to integrate into automation systems using PLCs

WINDOWS 7 NETWORKING

- SD Device to MES System Networking
- · Remote programming and lock out
- Real time production data
- Live video feed
- · Auto e-mail of unauthorized program changes
- On screen work instruction (audio option)
- Connectivity between SmartDispensers® Desktop, Laptop and Smartphone.
- Video/Audio training and tutorials

SMARTPHONE FUNCTIONALITY

- Touch screen
- · Finger gesturing controls
- MES Networking Apps
- Custom Manufacturing Apps



JANOME FEATURES

High Precision

High Rigid Structure

A solid aluminum alloy is employed on the base and an aluminum alloy extention with a high rigid section is employed on the column

Labyrinth Mechanism

A social labyrinth mecharism underneath the work table keeps foreign oblects (e.g. screws, liquid or dust) out.



Smooth Movement

Smooth movement is attained with the micro-step controle system

Flexible Interface

- RS-232C port for PC connection
- RS-422 port for teaching pendant
- I/O (Output 16, Input 16)

User Friendly

Clear Wide Screen

Wide and easy viewable teaching pendant screen Language: English/German/Japanese etc..

Measurement: mm/inch

Simple Teaching

Using the JN C-Points software users can teach dates easily. It also has commands to operate particular jobs. Users can also create their own original software.

Simple Teaching


Using the JN C-Points software users can teach dates easily. It also has commands to operate particular jobs. Users can also create their own original software.

Enhanced Memory Capacity

Up to 255 programs (2.5 times that of the exitisting model) and 30,000 points (increased 5-fold) can be stored as teaching data.

Simple Sequencer

The robot has a built-in simple sequencer which functions independently (it is not necessary to add more hardware in the case of siumple PLC connection).





SmartDispenser® mday high torque ca benchtop automation system

JANOME SPECIFICATIONS

(CL) Indicates Clean Room Compatible

Model ^{*1}		JR2203N (CL)	JR2303N	JR2403N	JR2503N	JR2603N
Operating Range	X · Y Axes (mm)	200×200	300×320	400×400	510×510	510×620
	Z Axis (mm)	50	100 150			
Maximum Portable	Workpiece(kg)	7	11			
Load	Tool(kg)	3.5	6			
Maximum Speed*2	X · Y Axes (mm/sec)	700	800			
<ptp movement=""></ptp>	Z Axis (mm/sec)	250	320			
Maximum Speed*2 <cp movement=""></cp>	X · Y · Z Axes Combined Speed(mm/sec)	500	800			
Repeatability*3	X Axis · Y Axis (mm)	±0.006	±0.007		±0.008	±0.008 (X Axis) ±0.01 (Y Axis)
	Z Axis (mm)	±0.006	±0.007		±0.008	±0.008
External Dimensions	WxDxH(mm) (excluding cables and protrusions)	320×387×540	560×529×649.5	584×629×799	676×731×799	788×731×799
Ma	18	35	42	46	48	

	Model ^{*1}	JR2204N(CL)	JR2304N	JR2404N	JR2504N	JR2604N	
Operating Range	X · Y Axes (mm)	200×200	300×320	400×400	510×510	510×620	
	Z Axis (mm)	50	100 150				
	R Axis (°)	±360					
Maximum Portable Load	Workpiece(kg)	7	11				
	Tool(kg)	3.5	6				
Maximum Speed ^{*2} <ptp movement=""></ptp>	X · Y Axes (mm/sec)	700	800				
	Z Axis (mm/sec)	250	320				
	R Axis (°/sec)	600	800				
Maximum Speed*2 <cp movement=""></cp>	X · Y · Z Axes Combined Speed(mm/sec)	500	500 800				
Repeatability*3	X Axis · Y Axis (mm)	±0.01					
	Z Axis (mm)	±0.01					
	R Axis (°)	±0.008					
External Dimensions	WxDxH(mm) (excluding cables and protrusions)	320×387×655	560×529×840	584×629×890	676×731×890	788×731×890	
Main Unit Weight(kg)		18	35	42	46	48	

¹²⁻axes models are also available. (Please contact us for further information.)





²Maximum speed cannot be achieved when the robot is bearing its maximum portable load.

^{'3}Repeatability does not guarantee absolute precision.



SmartDispenser® MDAV HIGH TORQUE CA BENCHTOP AUTOMATION SYSTEM



